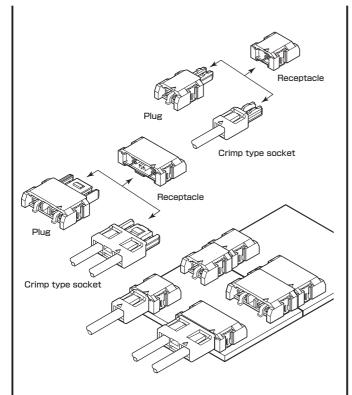


LEB CONNECTOR



4.0mm pitch/For LED Lamp/Board-to-board, Disconnectable Crimp style connectors



Considering about luminescence property of LED device, this LEB connector is designed as low profile type connector (height: 2.7mm) for LED lighting, and achieves the space saving. The horizontal connection between PCBs enables and the mechanism of absorbing the PCB misalignment has been installed considering the parallel use for the connector. Fork type contact that has a high contact pressure (receptacle side) and enough mating stroke provide the stable contact performance even if the PCB expands and contracts due to heat.

- Absorption misalignment mechanism (only connector pitch direction)
- The PCB layout is in common with plug and receptacle connectors.
- Mechanism for preventing wrong insertion
- Crimp type socket that is mated with receptacle connector is available.

Specifications -

<For board-to-board>

Current rating: 3A AC, DCVoltage rating: 300V AC, DC

• Temperature range: -55°C to +105°C

(including temperature rise in applying

electrical current)

• Contact resistance: Initial value/20m Ω max.

After environmental testing/40m Ω max.

• Insulation resistance: 1,000M Ω min. • Withstanding voltage: 1,700V AC/minute

<For disconnectable crimp style>

• Current rating: 3A AC, DC (AWG #22)

• Voltage rating: 300V AC, DC

• Temperature range: -55°C to +105°C

(including temperature rise in applying

electrical current)

• Contact resistance: Initial value/ 20m Ω max.

After environmental testing/40m Ω max.

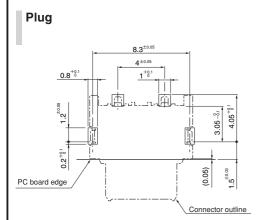
• Insulation resistance: 1,000M Ω min.

• Withstanding voltage: 1,700V AC/minute

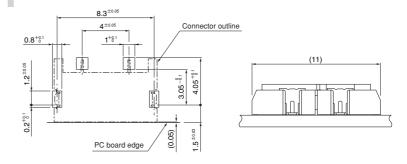
• Applicable wire: Conductor size/ AWG #26 to #22

Insulation O.D./0.95 to 1.3mm

- * Compliant with RoHS.
- * Refer to "General Instruction and Notice when using Terminals and Connectors" at the end of this catalog.
- * Contact JST for details.



Receptacle

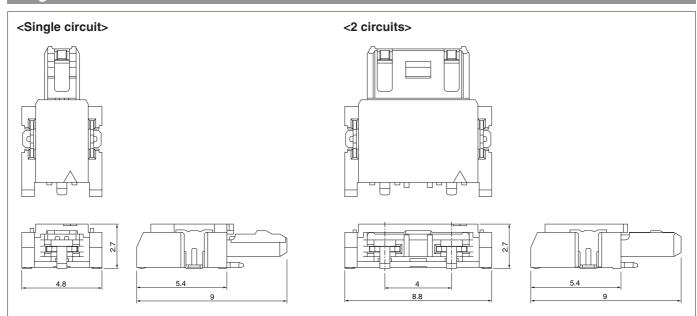


Note: 1. The above figure is the figure viewed from the connector mounting side.

2. Tolerances are non-cumulative: ±0.05mm for all centers. The dimensions above should serve as a guideline. Contact JST for details.

LEB CONNECTOR

Plug



Circuits	Model No.	Q'ty / reel
1	01P-LEBSS-TF	2,000
2	02P-LEBSS-TF	2,000

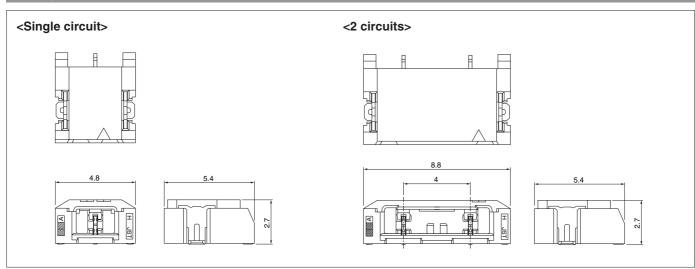
Material and Finish

Contact: Copper alloy, copper-undercoated, tin-plated (reflow treatment) Housing: PA 9T, UL94V-0, white Solder tab: Copper alloy, tin-plated (reflow treatment)

RoHS compliance This product displays (LF)(SN) on a label.

Note: The products listed above are supplied on embossed-tape.

Receptacle



Circuits	Model No.	Q'ty / reel
1	01R-LEBSS-TB	2,000
2	02R-LEBSS-TB	2,000

Material and Finish

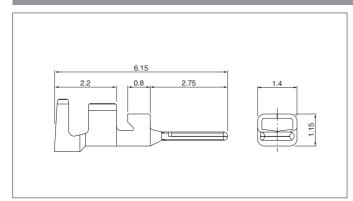
Contact: Copper alloy, copper-undercoated, tin-plated (reflow treatment) Housing: PA 9T, UL94V-0, white Solder tab: Copper alloy, tin-plated (reflow treatment)

RoHS compliance This product displays (LF)(SN) on a label.

Note: The products listed above are supplied on embossed-tape.

LEB CONNECTOR

Contact



Model No.	Applicable wire			Q'ty /
	mm²	AWG#	Insulation O.D. (mm)	reel
SLEB-001T-P0.2	0.13~0.33	26~22	0.95~1.3	15,000

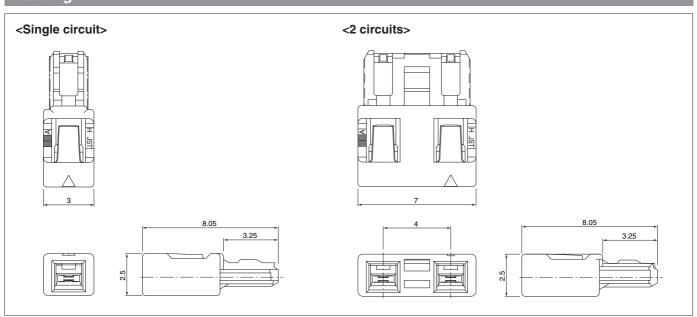
Material and Finish

Copper alloy, tin-plated (reflow treatment)

RoHS compliance

	Crimping	Applicator		
Contact	machine	Crimp applicator	Dies	Crimp applicator with dies
SLEB-001T-P0.2	AP-K2N	MKS-L	MK/SLEB-001-02	APLMK SLEB001-02
		_		_

Housing



Circuits	Model No.	Q'ty / bag
1	LEBRP-01V-S	2,000
2	LEBRP-02V-S	2,000
	Material	

PBT, UL94V-0, natural

RoHS compliance