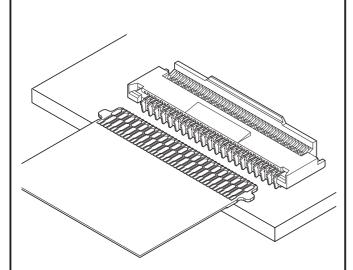


FGEM CONNECTOR





0.25mm pitch/Connectors for FPC



This FGEM connector is the first mid-flip type 0.25mm pitch connector for FPC in the connector industry. Internal structure of connector is the double-sided contact to which structure of back-flip type is succeeded, and the space saving which is advantage of front-flip type connector is enabled because the mid-flip structure by which the actuator tilts forward is adopted. Moreover, by adding the tilt type, PC insertion workability improved and located parts to near the connector, and high-density mounting was enabled.

- FPC with protrusion
- Double-sided contact
- Tilt type

Specifications

Current rating: 0.2 A AC, DC
Voltage rating: 50 V AC, DC
Temperature range: -25°C to +85°C

(including temperature rise in applying

electrical current)

• Contact resistance: Initial value/ 100 m Ω max.

After environmental tests/ 100 m Ω max.

(variation from initial value)

Insulation resistance: 50 MΩ min.
Withstanding voltage: 200 VAC/minute

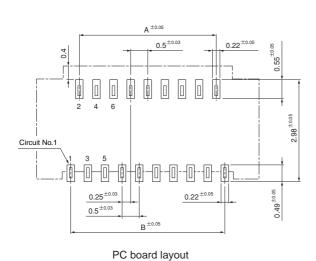
• Applicable FPC: Conductor pitch/ 0.25 mm

Conductor width/ 0.27 mm

Mating part thickness/ $0.2\pm0.03~\text{mm}$

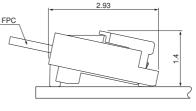
- * Refer to "General Instruction and Notice when using Terminals and Connectors" at the end of this catalog.
- * Contact JST for details.
- * Compliant with RoHS.

PC board layout and Assembly layout

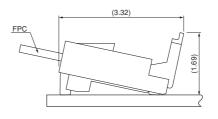


Note: 1. The above figure is the figure viewed from the connector mounting side.

2. Tolerances are non-cumulative: ±0.05 mm for all centers.
The dimensions above should serve as a guideline. Contact JST for details.



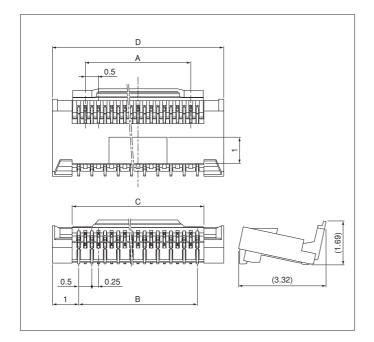
Actuator close



Actuator open

FGEM CONNECTOR

Connector



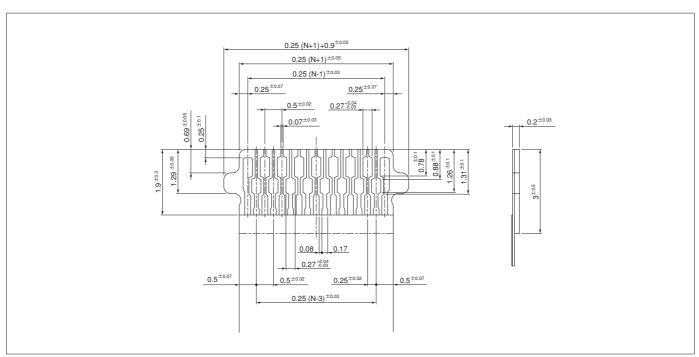
Circuits	Model No.	Dimensions (mm)				Q'ty/
		Α	В	С	D	reel
13	13FGEM-SM1-GAN-T-TF	2.5	3.0	3.5	5.0	5,000
17	17FGEM-SM1-GAN-T-TF	3.5	4.0	4.5	6.0	5,000
19	19FGEM-SM1-GAN-T-TF	4.0	4.5	5.0	6.5	5,000
23	23FGEM-SM1-GAN-T-TF	5.0	5.5	6.0	7.5	5,000
27	27FGEM-SM1-GAN-T-TF	6.0	6.5	7.0	8.5	5,000
35	35FGEM-SM1-GAN-T-TF	8.0	8.5	9.0	10.5	5,000
39	39FGEM-SM1-GAN-T-TF	9.0	9.5	10.0	11.5	5,000
41	41FGEM-SM1-GAN-T-TF	9.5	10.0	10.5	12.0	5,000
45	45FGEM-SM1-GAN-T-TF	10.5	11.0	11.5	13.0	5,000
51	51FGEM-SM1-GAN-T-TF	12.0	12.5	13.0	14.5	5,000

Material and Finish

Contact: Copper alloy, nickel-undercoated, gold-plated (nickel-stripe) Housing: Heat resisting resin, UL94V-0, black Actuator: Heat resisting resin, UL94HB, brown

RoHS compliance This product displays (HF) on a label. Note: These products listed above are supplied on embossed-tape.

Lead section dimensions of FPC



Note: N --- Number of circuits